QUICK reference guide for Nuclear Medicine



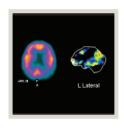
Bone scan

Trauma with normal x-ray



Lung

Pulmonary emboli



Brain

Investigation of possible dementia

All myocardial perfusion scans performed at PRC are **BULK BILLED**




Bone scan

Stress fractures



Renal

Suspected obstruction e.g PU| Assessment of differential renal function and scarring



Gastrointestinal -Bowel

Gastric and Colonic Transit Inflammatory bowel disease



Bone scan

Malignancy diagnosis and staging



Thyroid Scan

Hyperthyroidism



Gastrointestinal -**Hepatobiliary**

Acute and Chronic cholecystitis



Bone scan

Assessment of degenerative change - target treatment



Parathyroid scan

Parathyroid adenoma



PRC Nuclear Medicine

- 4 Sites
- 9 Nuclear Medicine **Physicians**

• Dr Geoff Groom • Dr Nelson Loh

• Dr Andrew Patrikeos

• Dr Michael McCarthy

- Image correlation
 - Secure back up of previous studies



Heart

Myocardial Perfusion Scan Diagnosis of Coronary Artery Disease. Risk stratification in setting of previous CABG-stent. Preoperative evaluation



Bone and soft tissue sepsis



• Dr Judith Pohlen

• Dr Peter Swift

• Dr Tatiana Segard

• Dr Zeyad Al Ogaili

• Dr Kenny Sek



www.perthradclinic.com.au Leaders in Medical Imaging

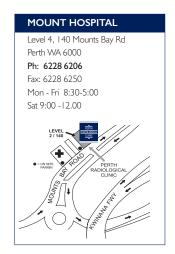
QUICK reference guide for Nuclear Medicine

Location Guide:









Patients can now request an appointment online via our website and our staff will call them back to confirm their appointment. Please visit **www.perthradclinic.com.au** for details.



www.perthradclinic.com.au Leaders in Medical Imaging